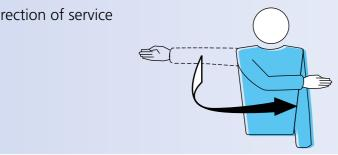


# VOLLEYBALL OFFICIAL HAND SIGNALS

## REFEREES' OFFICIAL HAND SIGNALS



Move the hand to indicate direction of service



#### 2 TEAM TO SERVE

Relevant Rules: 22.2.3.1, 22.2.3.2, 22.2.3.4

Extend the arm to the side of team that will serve

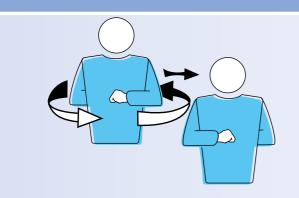


#### **3** CHANGE OF COURTS

#### Relevant Rule: 18.2

**B S** 

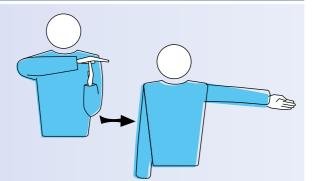
Raise the forearms front and back and twist them around the body



#### 4 TIME-OUT

#### Relevant Rule: 15.4.1

Place the palm of one hand over the fingers of the other, held vertically (forming a T) and then indicate the requesting team



#### **5** SUBSTITUTION

FS

#### Relevant Rules: 15.5.1, 15.5.2, 15.8

Circular motion of the forearms around each other



## FS

## **6a** MISCONDUCT WARNING

## Relevant Rule: 21.1, 21.6

Show a yellow card for warning



## **6b** MISCONDUCT PENALTY

## Relevant Rules: 21.3.1, 21.6, 23.3.2.2

Show a red card for penalty



## **7** EXPULSION

## Relevant Rules: 21.3.2, 21.6, 23.3.2.2

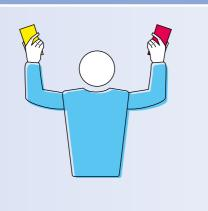
Show both cards jointly for expulsion



## 8 DISQUALIFICATION

## Relevant Rules: 21.3.3, 21.6, 23.3.2.2

Show red and yellow cards separately for disqualification



## **9** END OF SET (OR MATCH)

## Relevant Rules: 6.2, 6.3

Cross the forearms in front of the chest, hands open



facing upwards

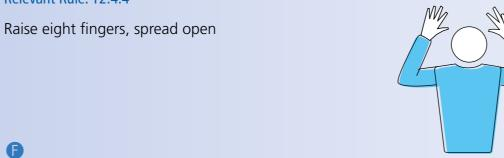
**10** BALL NOT TOSSED OR RELEASED AT THE SERVICE HIT

Lift the extended arm, the palm of the hand

#### **11** DELAY IN SERVICE

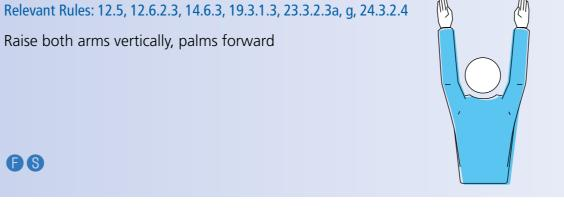
Relevant Rule: 12.4.1

Relevant Rule: 12.4.4



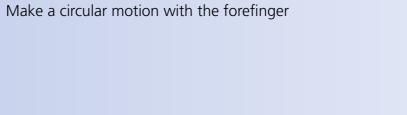
**12** BLOCKING FAULT OR SCREENING

Raise both arms vertically, palms forward



#### **13** POSITIONAL OR ROTATIONAL FAULT

Relevant Rules: 7.5, 7.7, 23.3.2.3a, 24.3.2.2



#### Relevant Rule: 8.3

Point the arm and fingers toward the floor



## 15 BALL "OUT

#### Relevant Rules: 8.4.1, 8.4.2, 8.4.3, 8.4.4, 24.3.2.5, 24.3.2.7

Raise the forearms vertically, hands open, palms towards the body



#### **16** CATCH Relevant Rules: 9.2.2, 9.3.3, 23.3.2.3b

Slowly lift the forearm, palm of the hand facing upwards



## **17** DOUBLE CONTACT

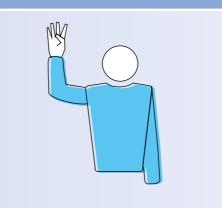
## Relevant Rules: 9.3.4, 23.3.2.3b

Raise two fingers, spread open



#### **18** FOUR HITS Relevant Rules: 9.3.1, 23.3.2.3b

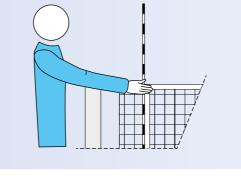
Raise four fingers, spread open



#### **19** NET TOUCHED BY PLAYER – SERVED BALL TOUCHES THE NET BETWEEN THE ANTENNAE AND DOES NOT PASS THE VERTICAL PLANE OF THE NET

## Relevant Rules: 11.4.4, 12.6.2.1

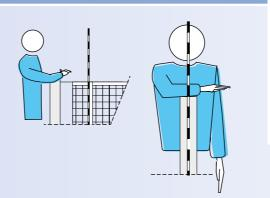
Indicate the relevant side of the net with the corresponding hand

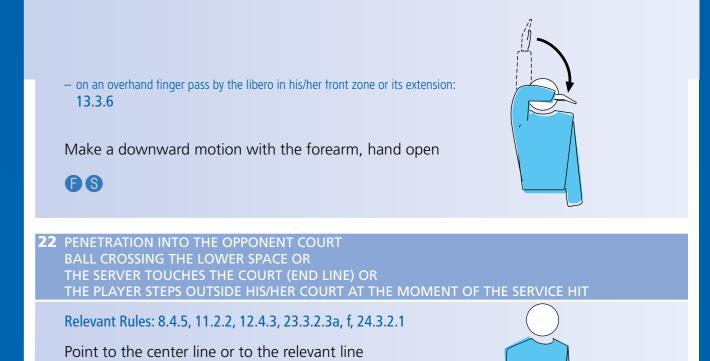


## **20** REACHING BEYOND THE NET

## Relevant Rules: 11.4.1, 13.3.1, 14.3, 14.6.1, 23.3.2.3c

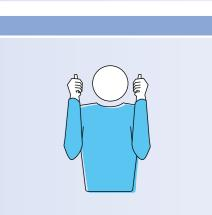
Place a hand above the net, palm facing downwards





# **B S**

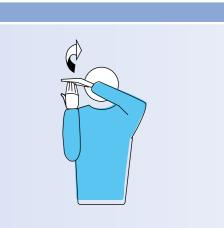
**23** DOUBLE FAULT AND REPLAY Relevant Rules: 6.1.2.2, 17.2, 22.2.3.4 Raise both thumbs vertically



#### **24** BALL TOUCHED

Relevant Rules: 23.3.2.3b, 24.2.2

Brush with the palm of one hand the fingers of the other, held vertically



Relevant Rules: 15.11.3, 16.2.2, 16.2.3, 23.3.2.2

Cover the wrist with a yellow card (warning) and with a red card (penalty)



# LINE JUDGES' OFFICIAL **FLAG SIGNALS**



# Raise flag vertically



## Relevant Rule: 27.2.1.2


3 BALL TOUCHED

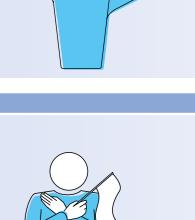
Raise flag and touch the top with the palm of the free hand



#### 4 CROSSING SPACE FAULTS, BALL TOUCHED AN OUTSIDE OBJECT, OR FOOT FAULT BY ANY PLAYER DURING SERVICE Relevant Rules: 8.4.2, 8.4.3, 8.4.4, 12.4.3, 27.2.1.3, 27.2.1.4, 27.2.1.6, 27.2.1.7

Wave flag over the head and point to the antenna or the respective line





## **5** JUDGEMENT IMPOSSIBLE

Raise and cross both arms and hands in front of the chest



Part of